

Caution Concerning Forward Looking Statements and Non-GAAP Financial Measures

Certain information presented today may constitute forward-looking statements, including information on the potential North Star Air acquisition. Such statements reflect North West's current expectations, estimates, projections, and assumptions. These forward-looking statements are not guarantees of future performance, or that the potential North Star acquisition will close, and are subject to certain risks which could cause actual performance and financial results in the future to vary materially from those contemplated in the forward-looking statements. For additional information on these risks, please see North West's Annual Information Form under the heading, "Risk Factors".

This presentation will also refer to "EBITDA", "Adjusted EBITDA" and "Adjusted Net Earnings", which are not recognized financial measures under International Financial Reporting Standards. North West's method of calculating these measures may differ from other companies and may not be comparable to measures used by other companies. See "Non-GAAP" measures in North West's MD&A for further information.



Giant Tiger Coupon









Frank J. Coleman





Wendy F. Evans





Stewart Glendinning





Robert J. Kennedy





Annalisa King





Vi Konkle





Gary Merasty





Eric L. Stefanson





Victor Tootoo





Edward Kennedy





H. Sanford Riley





Financial Statements

1. Receive Audited Financial Statements



2. Appointment of Directors



3. Appointment of Auditors



4. Advisory Resolution on Executive Compensation



Special Resolution

5. Special Resolution to Amend North West's Articles to Create a Variable Voting Share Structure



6. Ordinary Resolution to Ratify an Amended and Restated By-Law No. 1







Executive Vice-President & Chief Financial Officer Remarks

Consistent Sales Growth • 2016 Financial Highlights







- 17th consecutive year of growth
- Canadian sales +3.3%
- New store sales
- International sales +1.8%



Canada Drives EBITDA Improvement • 2016 Financial Highlights







- Canada +\$11.5 million, +11.7%
- Top categories gross profit improvements
- Lower share-based compensation
- International +\$3.7 million, +7.0%



Strong Net Earnings Growth • 2016 Financial Highlights

Net Earnings (\$ in millions)



- Net earnings +10.5%
- EBITDA improvement
- Partially offset by higher:
 - Amortization
 - Interest expense





Investing to Sustain and Grow • 2016 Financial Highlights

Capital Expenditures & Return on Net Assets

CAPEX (\$ in millions) — Return on Net Assets (%)

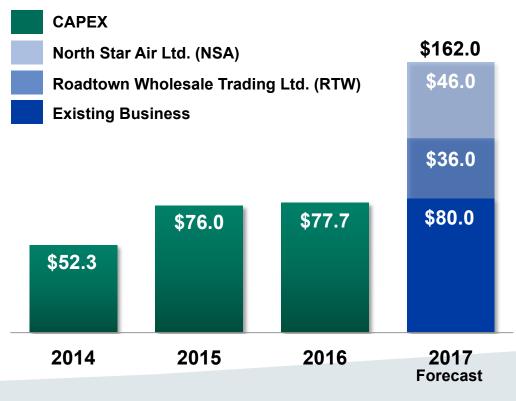


- +\$200 million over 3 years
- Top markets & top categories priority
- Investing in new technology
- Strong return on net assets



Investing to Sustain and Grow • 2016 Financial Highlights

2017 Capital Expenditures (\$ in millions)

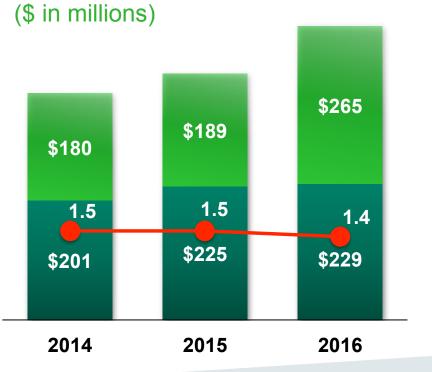


- Continue to sustain and grow existing business
- Invest in new markets & complimentary businesses



Financial Capacity • 2016 Financial Highlights

Debt, Leverage & Borrowing Capacity



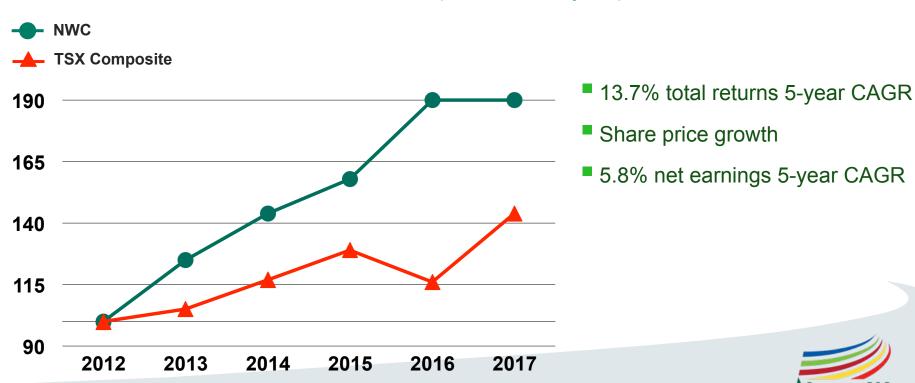


- Available borrowing capacity\$265 million
- Low leverage
- Strong cash flow
- Financial capacity to support growth



Superior Shareholder Returns • 2016 Financial Highlights

Total Return Performance (% at January 31)



Increasing Dividends • 2016 Financial Highlights

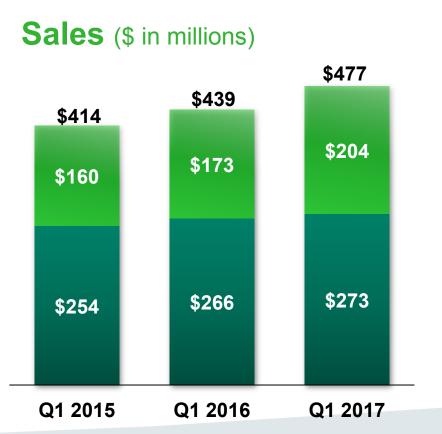
Dividends Per Share & Yield







Top Line Growth Continues • 2017 First Quarter Performance

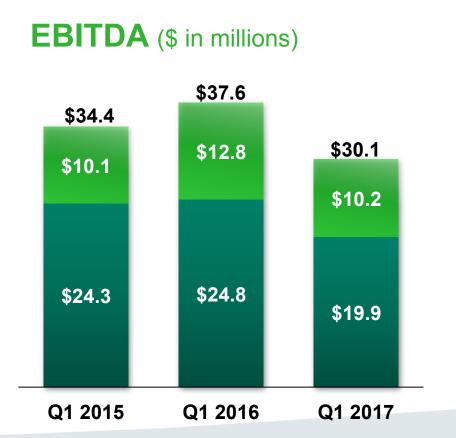




- Total sales +\$38 million, +8.6%
- Roadtown Wholesale & Trading Ltd. (RTW) acquisition
- Northern Canada sales gains
- New Giant Tiger stores



Non-comparable Expenses Impact EBITDA • 2017 First Quarter Performance





- Top-line gains offset by non-comparable expenses
- EBITDA -\$7.5 million



EBITDA Performance • 2017 First Quarter Performance

Adjusted EBITDA (\$ in millions)



- Reported EBITDA
 Share-based Option Expense
 Acquisition Costs
 - Stamp duty paid to BVI government
 - Higher share-based option expense
 - Adjusted EBITDA +\$3.9 million, +10.5%



Non-comparable Expenses Impact Net Earnings • 2017 First Quarter Performance

Net Earnings (\$ in millions)



- Net earnings -\$8.7 million
- Acquisition costs
- Higher share-based option expense



Net Earnings Performance • 2017 First Quarter Performance

Adjusted Net Earnings (\$ in millions)



- Reported Net Earnings
 - Share-based Option Expense
- Acquisition Costs
 - Net earnings -\$8.7 million
 - Acquisition costs
 - Higher share-based option expense
 - Adjusted net earnings +15.9%



Consistent Dividend Growth • 2017 First Quarter Performance

Quarterly Dividends (\$ per share)









"Helping Our Customers Live Better"

Deliver Our Vision

Superior Customer Offer

Reliable

Customer & Community

Superior Sustainer Si

Right Products Best Deals

Convenient

Top Stores

Positive Community Impact

Employment

Partnerships

Support Investment

Key Work 2nd Level

Top Markets

Top Categories

Superior Logistics

New Markets & Businesses

Key Work 1st Level

Top (Store) Talent

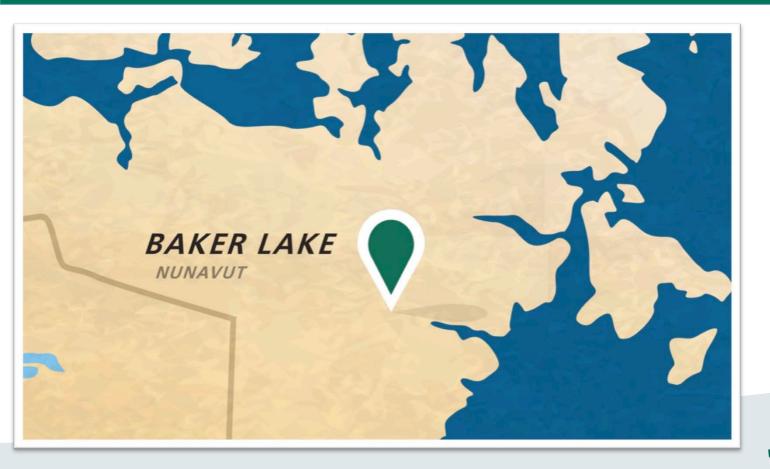
Store & Customer Connected

Effective Technology

Our Management System



We Are Retail – Baker Lake





We Are Retail – Baker Lake, NU Site Plan



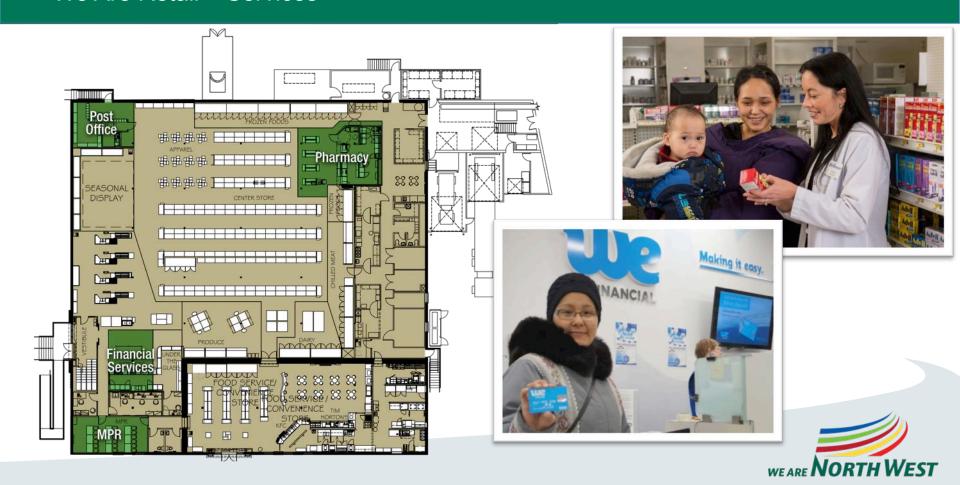
We Are Retail – Baker Lake, NU Site Plan



We Are Retail – Convenience



We Are Retail – Services



We Are Retail – Fresh



We Are Retail – Grocery



We Are Retail – Apparel & Furniture



"Helping Our Customers Live Better"

Deliver Our Vision

Customer & Community

Superior Customer Offer

Convenient Reliabl

light Products Best Deal

Top Stores

- 20 stores left
- Complete by 2022
- \$100 million investment

Positive Community Impact

Employment Partnership

Support Investment

Key Work 2nd Level

Top Markets

Top Categories

Superior Logistics

New Markets & Businesses

Key Work 1st Level

Top (Store) Talent

Store & Customer Connected

Effective Technology

Our Management System



"Helping Our Customers Live Better"

Deliver Our Vision

Customer & Community

Superior Customer Offer

Convenient Reliab

Right Products Best Deal

Top Stores

Positive Community Impact

Employment Partnership

Support Investment

Key Work 2nd Level

Top Markets

Top Categories

Superior Logistics

New Markets & Businesses

Key Work 1st Level

Top (Store) Talent

Store & Customer Connected

Effective Technology

Our Management System



We Are Logistics

Superior Logistics

- Faster
- More reliable
- At equal or lower cost



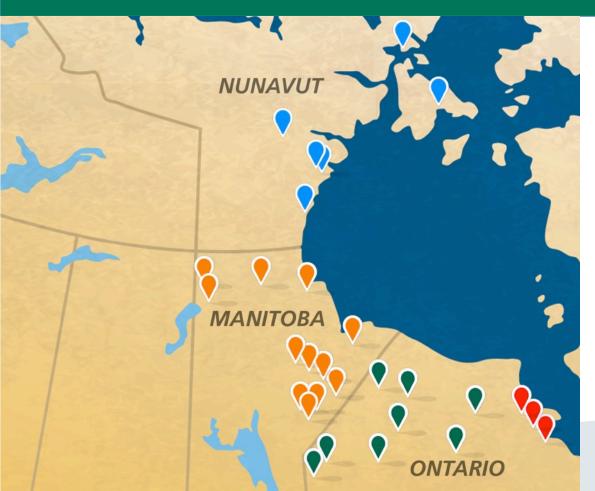
We Are Logistics – North Star Advantage



- Control over scheduling, routing & equipment
- Leverage store network
- Double size within six months



We Are Logistics – North Star Advantage




- Control over scheduling, routing & equipment
- Leverage store network
- Double size within six months



We Are Logistics

North Star Advantage






We Are Logistics

North Star Advantage

- DC3 air frame
- New avionics and turbo engines
- Low operating costs and simple to fly





"Helping Our Customers Live Better"

Deliver Our Vision

Customer & Community

Superior Customer Offer

Convenient Reliabl

Right Products Best Deals

Top Stores

Positive Community Impact

Employment Part

Partnerships

ipport Investmen

Key Work 2nd Level

Top Markets

Top Categories

Superior Logistics

New Markets & Businesses

Key Work 1st Level

Top (Store) Talent

Store & Customer Connected

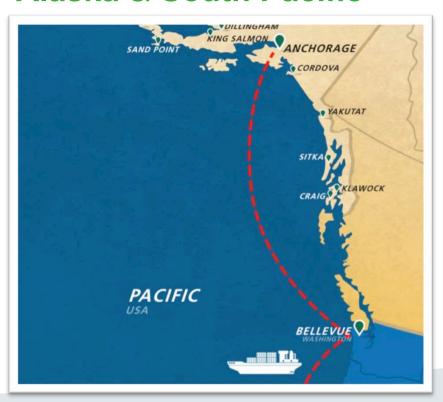
Effective Technology

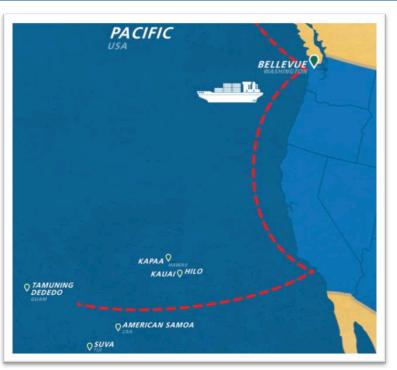
Our Management System



We Are International

Alaska & South Pacific

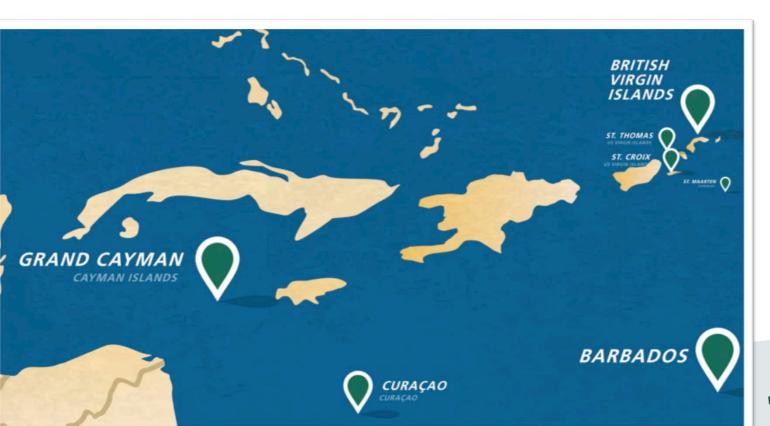






We Are International

Caribbean Growth Focus





We Are International

Medium Term Performance Goals

- Growth through acquisition
- RTW business improvements
- Pass cost savings to customers





Ditte Way Road Mad

"Helping Our Customers Live Better"



Key Work 1st Level

Top (Store) Talent

Store & Customer Connected

Effective Technology

Our Management System



Healthy Food Options

- 800 to 1200 items
- Lower priced
- Reduced sugar, fat or salt
- Emphasis on "everyday foods"





Best Value Drink Crystals

- 498,271 units
- Over 30 million servings
- 127,000 kg impact





Government Programs

- Must be indexed
- Must address cost of living inequity





Indigenous Language Support

- Product shelf tags
- 30+ versions
- Audio enabled by QR code





5PCFc2PCFc



Top People



Delivers Our Vision



